







SOLID WOOD WALL PANEL

Reconstruct and redesign your wall with 3D solid natural wood panels. Solid wood wall panel provides a trendy modern interior design. With its natural colors, shapes and textures, it provides an eco-friendly contemporary touch to any interior design and decor. Decorative textured wall panels could turn any existing wall to a contemporary and new stylish design accent. Fast and simple installation allows you to quickly transform any space. These panels will join to each seamlessly with no join line showing.



Odorless



Easy Installation



Customized color



Molsture-proof



Easy to clean



Mildew-proof

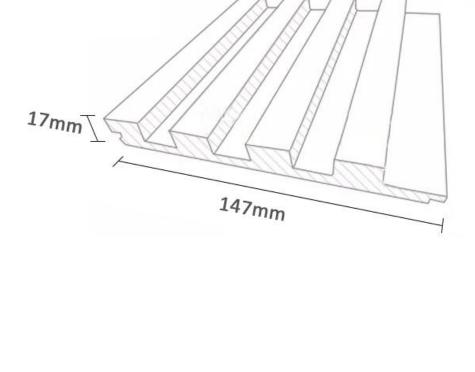


Non-painting



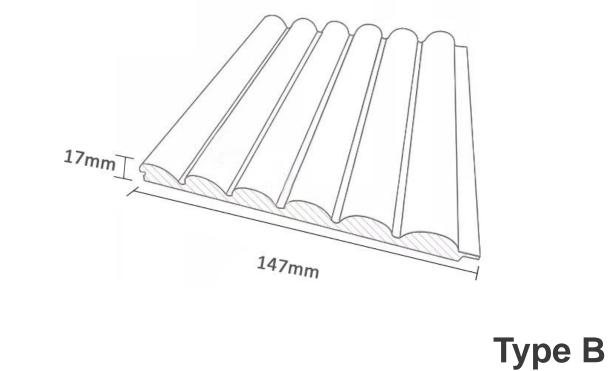
Eco & Health













SOLID WOOD WALLPANEL FEATURES



ture-proof, Scratch Resistant, Warp Resistant

Moisture-Proof:

With imported PVC veneer,

Mildew Resistant, Mois-

Fire Retardant: Effective flame retardant,

Self-extinguishing

away from the fire.



Stain Resistant,


Easy to Clean: With nano film,

Scratch Resistant,

Dust-proof, easy to maintain

With the matching large and small edge trims, making the edge corner is simple and convenient and installation effect is perfect.

Equipped with Special Edge Trims





Homy solid wood wall panel is making a good trend in interiors decor, giving rooms a style and texture boost.

HOMY SOLID WOOD SPECIFICATIONS

Material Pine Wood **Wood Surface PVC** Veneer

	Size	147mm(W)*17mm(T)
	Length	2750mm, 2800mm, 2900mm or Customized
	Edge Type	Tongue and Groove
	Compatible Surfaces	Drywall, Wallpaper, Cement Wall, Concrete, Existing Tile
	Color	Wood Texture, Stone Texture, Cloth Pattern, Wallpaper Texture, Pure Color, etc.
	Advantage	Moisture-proof, Odorless, Mildew-proof, Easy to clean, Easy & Fast Installation, Eco-friendly.
	Applications	Hotels, Commercial Buildings, Restaurants, Hospital, Schools, Home Kitchen, Bathroom, etc.
	Loading Quantity	Type A: Without Pallet Package:16PCS/CTN, 308CTNS=4928PCS/20GP; 728CTNS=11648PCS/40HQ; With Pallet Package:16PCS/CTN, 8PALLETS=280CTNS=4480PCS/20GF 16PALLETS=616CTNS=9856PCS/40HQ;
	Loading Quantity	Type B: Without Pallet Package: 12PCS/CTN, 308CTNS=3696PCS/20GP; 672CTNS=8064PCS/40HQ; With Pallet Package:12PCS/CTN, 8PALLETS=252CTNS=3024PCS/20GF

16PALLETS=616CTNS=7392PCS/40HQ;

HM-005: Engineer Wood 10


HM-068: Black Wire-brush







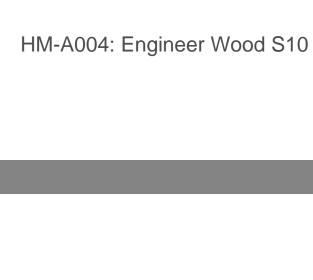

















HM-009: Engineer Wood 6



HM-1022: Natural Oak

Saw









HM-1051: Smoked Wood



HM-090: Frosted White



HM-092: Frosted Black



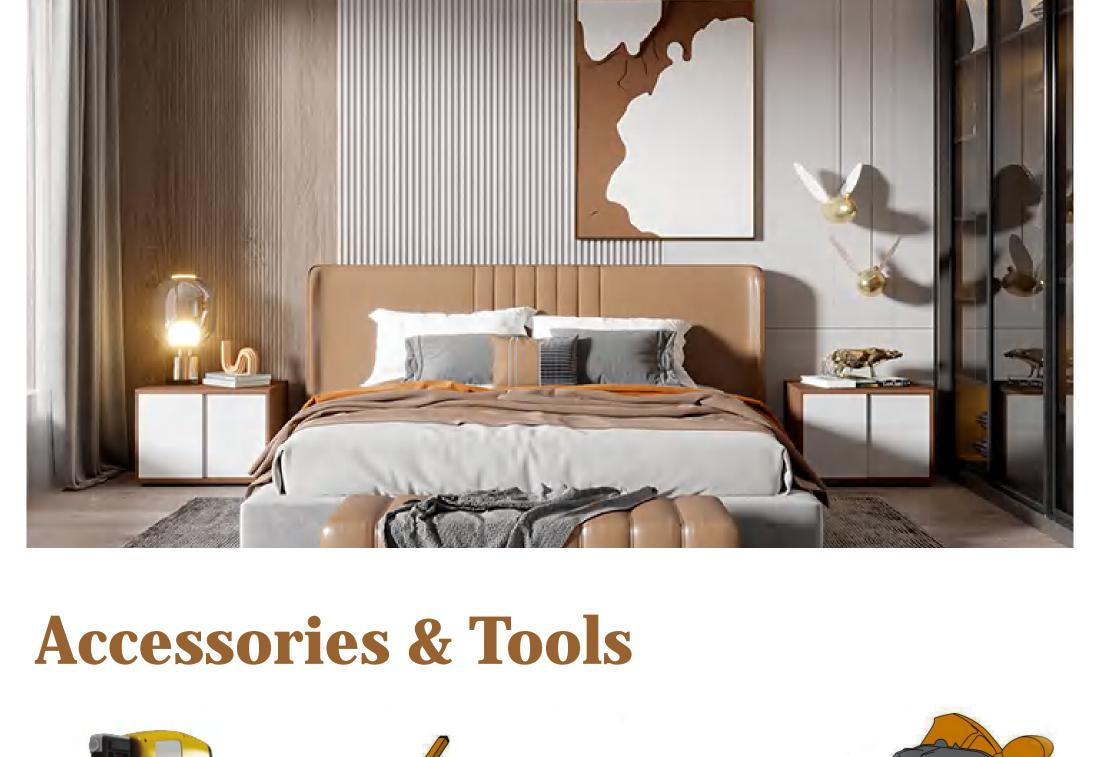


HM-061: Scotch Pine

HM-095: Pink




Installation Process






Tape Measure



fix the panels with gun nails and thus more stable.



Step 3: Paste the panel directly to the wall and it is preferably to Step 4: Install other wall panels in this same method and can fix the other side edge trim if needed and finish the installation.



MDF WALL PANEL

3D MDF wall panel is a beautifully designed wood strip decorative wall and ceiling panel which boasts high-quality acoustic properties. The panels can be easily applied to walls and ceilings, and it can be used for domestic or commercial areas. The contemporary MDF wall panel is produced with a luxury quality, smooth wood veneer finish and high quality MDF material. This easy and lightweight application of MDF wood panels accent will transform and complete your true own personalized design in every way.



Odorless



Easy Installation



Customized color



Molsture-proof



Easy to clean



Mildew-proof




Non-painting




Eco & Health

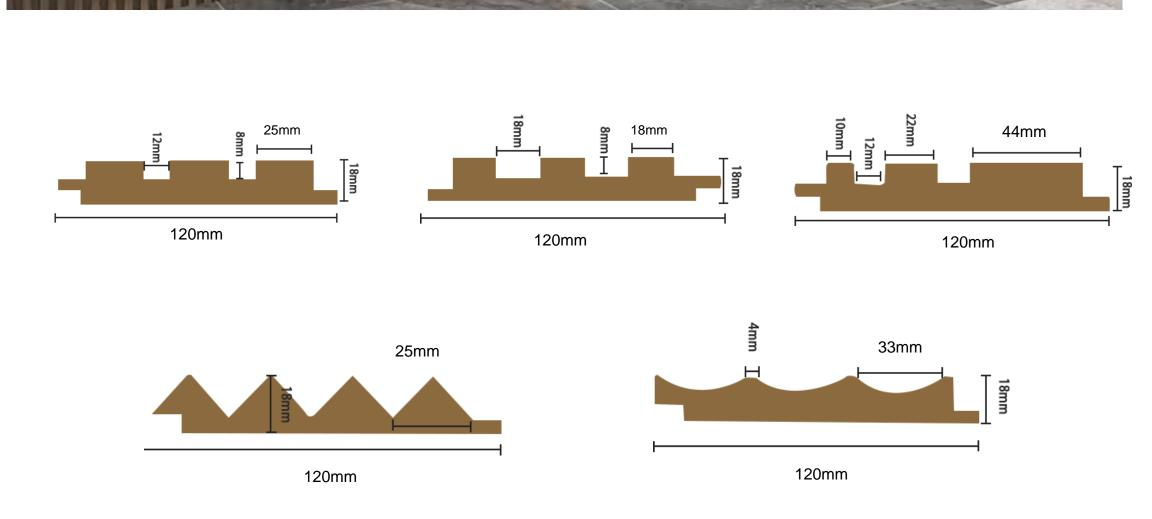
MDF WALL PANEL





DIFFERENT PATTERNS:









Moisture-Proof:

With imported PVC veneer, Mildew Resistant, Moisture-proof, Scratch Resistant, Warp Resistant



Fire Retardant:

Effective flame retardant, Self-extinguishing away from the fire.



Easy to Clean:

With nano film, Stain Resistant, Scratch Resistant, Dust-proof, easy to maintain

Equipped with Special Edge Trims

With the matching large and small edge trims, making the edge corner is simple and convenient and installation effect is perfect.






HOMY MDF WALL PANEL

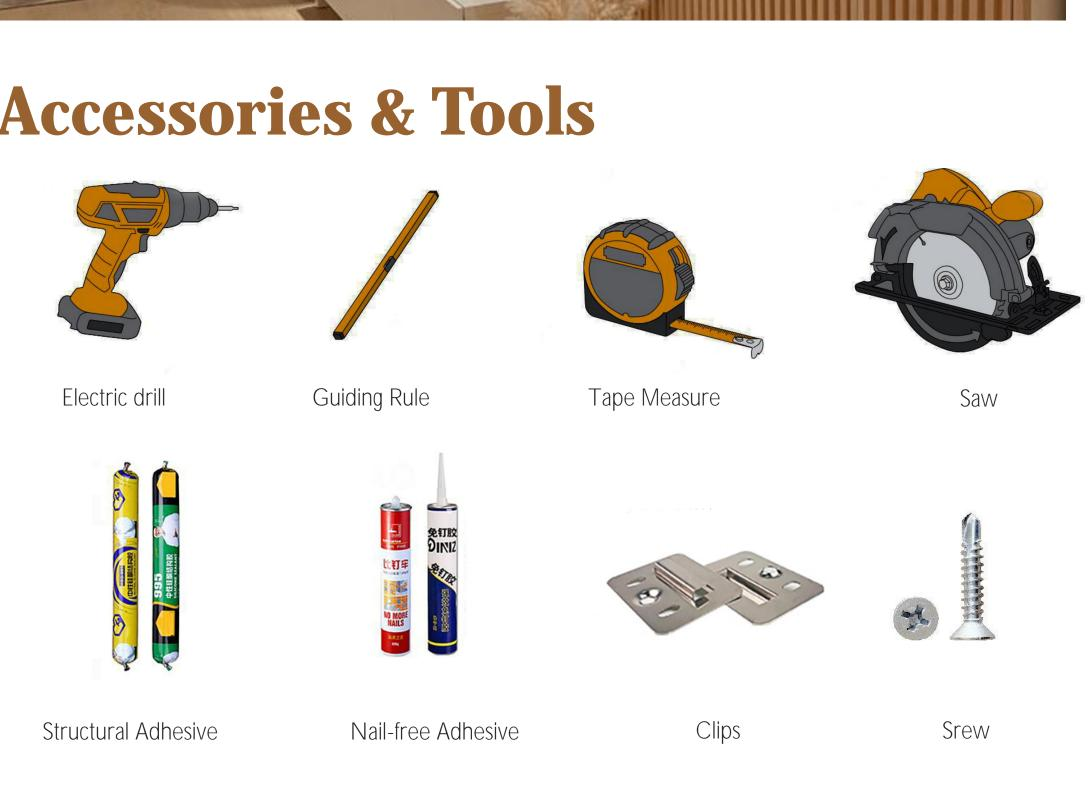
A new way to style with wood. Homy fluted wood wall panels are a beautiful wood wall covering solution to add visual interest and mindful design separation.

MDF				
PVC Veneer				
120mm(W)*18mm(T	·)			
2700mm or Customi	zed			
Wood Texture, Stone Pure Color, etc.	e Texture, Cloth Pattern, V	Vallpaper Texture,		
12%-15%				
Tongue and Groove				
Yes				
Hotels, Commercial Buildings, Restaurants, Hospital, Schools, Home Kitchen, Bathroom, etc.				
_		to clean, Easy & Fast		
Without Pallet Package: 10PCS/CTN, 432CTNS=4320PCS/20GP; 788CTNS=7880PCS/40HQ; With Pallet Package: 10PCS/CTN, 8PALLETS=396CTNS=3960PCS/20GP; 16PALLETS=675CTNS=6750PCS/40HQ;				
Finished Panel Colors				
HM-1010: Linen	HM-1005: Dark Grey	HM-1060: Rock Grain 1		
M-103: Sandalwood	HM-035: Golden Platane	HM-1061: Volcanic Rock		
	PVC Veneer 120mm(W)*18mm(T) 2700mm or Customi Wood Texture, Stone Pure Color, etc. 12%-15% Tongue and Groove Yes Hotels, Commercial I Home Kitchen, Bathr Moisture-proof, Odor Installation, Eco-frier Without Pallet Package 788CTNS=7880PCS/4 With Pallet Package: 116PALLETS=675CTNS	PVC Veneer 120mm(W)*18mm(T) 2700mm or Customized Wood Texture, Stone Texture, Cloth Pattern, Vene Color, etc. 12%-15% Tongue and Groove Yes Hotels, Commercial Buildings, Restaurants, Hence Kitchen, Bathroom, etc. Moisture-proof, Odorless, Mildew-proof, Easy Installation, Eco-friendly. Without Pallet Package: 10PCS/CTN, 432CTNS=4788CTNS=7880PCS/40HQ; With Pallet Package: 10PCS/CTN, 8PALLETS=3916PALLETS=675CTNS=6750PCS/40HQ; Mindian Pallet Package: 10PCS/CTN, 8PALLETS=3916PALLETS=675CTNS=6750PCS/40HQ;		


Installation Effects




Accessories & Tools

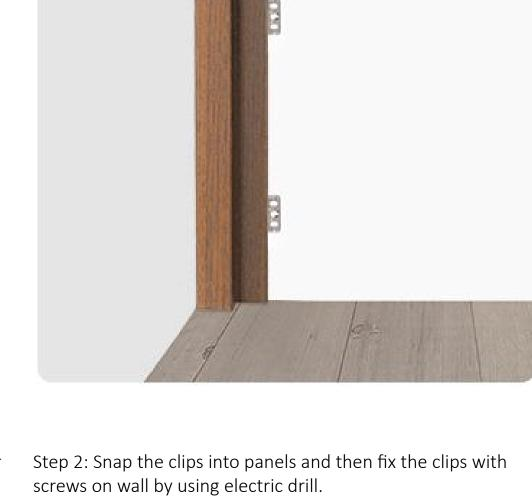


Installation Process





Step 1: Firstly fix one side edge trim by using nail-free adhesive or gun nails.







Step 3: Install the panel and it is preferably to fix the panels with nail-free adhesive and thus more stable.

Step 4: Install other wall panels in this same method and can fix the other side edge trim if needed and finish the installation.